Perpetual Private

IMPLEMENTED INTERNATIONAL SHARE PORTFOLIO

Fund Profile - 30 November 2024



FUND FACTS

APIR code PER0711AU
Inception Date 9 December 2013
Asset class Global Equities
Investment style Multi Manager Blend

Benchmark MSCI AC World Index - Net Return

(Unhedged in AUD)

Suggested length of investment 5 years or more

Unit pricing frequency Daily
Distribution frequency Quarterly
Legal type Unit Trust

Product type Wholesale Managed Investment

Scheme

Status Open Management Fee* (%) 0.93%

Buy/Sell spread 0.22% / 0.00% as at October 2024

Issuer Perpetual Investment Management

Limited

INVESTMENT OBJECTIVE

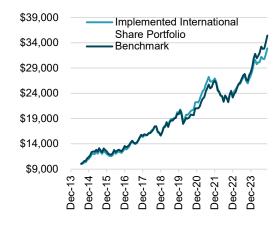
To provide investors with long-term capital growth through investment in a diversified portfolio of international shares. To outperform the stated benchmark over rolling three-year periods.

BENEFITS

Provides investors with the potential for maximising capital growth, with broad market exposure.

GROWTH OF \$10,000 SINCE INCEPTION (NET OF FEES)

As at November 2024



Source: State Street

NET PERFORMANCE

As at November 2024

RETURNS	1MTH	змтн	1YR	3YR	5YR	S/I*
Total return	4.0%	6.6%	22.4%	7.4%	10.2%	11.8%
Growth return	4.0%	6.6%	6.8%	0.0%	2.4%	6.3%
Distribution return	0.0%	0.0%	15.6%	7.4%	7.8%	5.6%
Benchmark	4.3%	8.1%	28.4%	10.8%	12.2%	12.6%
Excess Return	-0.3%	-1.5%	-6.0%	-3.3%	-2.0%	-0.8%

Source: State Street. Past performance is not indicative of future performance. *Since Inception

TOP 10 STOCK HOLDINGS

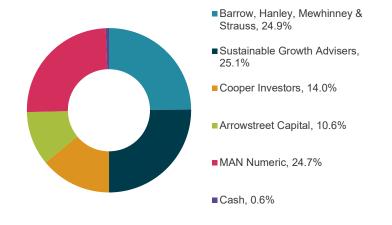
As at November 2024

STOCK	WEIGHT	COUNTRY
Microsoft Corporation	3.1%	United States
Amazon.com	3.0%	United States
Visa Inc.	2.8%	United States
Alphabet Inc.	2.2%	United States
Meta Platforms	1.9%	United States
NVIDIA Corporation	1.8%	United States
Merck & Co., Inc.	1.7%	United States
Apple Inc.	1.7%	United States
Intuit Inc.	1.6%	United States
Novo Nordisk	1.4%	Denmark
Total Top 10 Holdings %	21.2%	

Source: State Street, Factset

PORTFOLIO EXPOSURE BY MANAGER

As at November 2024



Source: State Street

^{*}Additional fees and costs generally apply. Please refer to the Product Disclosure Statement for further details.

INVESTMENT APPROACH

A multi-manager framework is utilised, where specialist investment managers are selected to form a diverse and complementary mix of investment strategies and styles. This can help reduce volatility by avoiding over exposure to a particular specialist investment manager. Derivatives may be used in managing the portfolio.

INVESTMENT STRATEGY

The portfolio combines managers who apply either a bottom-up fundamental stock picking or quantitative approach to security selection, have a repeatable investment process, work within appropriate risk management frameworks, operate in an aligned and stable organisational structure, and have a performance track record that is consistent with their style and approach. We believe combining these characteristics positions the portfolio to best deliver a stable outcome within a multi-manager framework.

The Implemented International Share Portfolio combines managers who operate across all industry sectors and geographic regions, including both developed and emerging markets. All managers within the portfolio play a specific role, despite individually managing appropriately diversified portfolios. The portfolio is diversified in a range of ways, including by market capitalisation (small, mid, and large cap), investment style (value, growth, quality or a combination). The overarching characteristic of the managers within the portfolio is a modest bias towards 'quality', embodying our 'protect and grow' investment philosophy. Excluding the Global Small Cap manager, each manager runs relatively high conviction portfolios. Our more concentrated managers manage portfolios of between 20 and 45 securities, while more diversified managers typically manage portfolios of between 50 and 70 securities. The portfolio blends the above-mentioned group of managers, targeting a portfolio that combines investment styles, market capitalisation biases, and other characteristics in a way that complements each other, and should over time deliver a well-balanced, consistent performance outcome. The end result is the creation of a portfolio that aims to have an overall volatility below that of the broader benchmark, while exhibiting a modest level of tracking error.

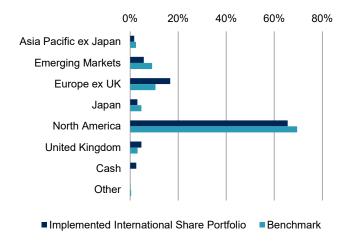
MANAGER LINE-UP AND APPROACH

As at November 2024

MANAGER	APPROACH
Barrow, Hanley, Mewhinney & Strauss	Diversified portfolio, mid-large cap value
MAN Numeric	Concentrated portfolio, quantitative global large to mega cap
Cooper Investors	Concentrated portfolio, mid to large cap quality
Sustainable Growth Advisers	Concentrated portfolio, mid to large cap growth
Arrowstreet Capital	Quantitative core global small cap

REGION EXPOSURES

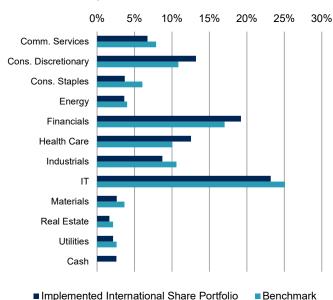
As at November 2024



Source: State Street, Factset

SECTOR EXPOSURES

As at November 2024



Source: State Street, Factset

Perpetual Private advice and services are provided by Perpetual Trustee Company Limited (PTCo), ABN 42 000 001 007, AFSL 236643. This publication has been prepared by PTCo and Perpetual Investment Management Limited (PIML) ABN 18 000 866 535 AFSL 234426 (as responsible entity of the Implemented Portfolio) and issued by PTCo. It contains general information only and is not intended to provide you with advice or take into account your objectives, financial situation or needs. You should consider, with a financial adviser, whether the information is suitable for your circumstances. The information is believed to be accurate at the time of compilation and is provided by PTCo in good faith. To the extent permitted by law, no liability is accepted for any loss or damage as a result of any reliance on this information. The PDS for the Implemented Portfolio issued by PIML, should be considered before deciding whether to acquire or hold units in the Implemented Portfolio. The PDS and Target Market Determination can be obtained by calling 1800 022 033 or visiting our website www.perpetual.com.au. No company in the Perpetual Group (Perpetual Limited ABN 86 000 431 827 and its subsidiaries) guarantees the performance of any fund or the return of an investor's capital. Total returns shown for the Implemented Portfolio have been calculated using exit prices after taking into account all of Perpetual's ongoing fees and assuming reinvestment of distributions. No allowance has been made for taxation. Past performance is not indicative of future performance. Published in December 2024.

PERPETUAL PRIVATE

Phone 1800 631 381
Email perpetualprivate@perpetual.com.au

