
Perpetual Private

PERPETUAL SELECT CONSERVATIVE FUND

November 2024



FUND FACTS

Investment objective: Stable returns through investment in a diversified portfolio with an emphasis on fixed income and cash investments.

Suggested length of investment Three years or longer

BENEFITS

Provides investors with access to a diverse range of growth and income producing assets.

RISKS

All investments carry risk and different strategies may carry different levels of risk. The relevant product disclosure statement or offer document for a fund should be considered before deciding whether to acquire or hold units in that fund. Your financial adviser can assist you in determining whether a fund is suited to your financial needs.

INVESTMENT APPROACH

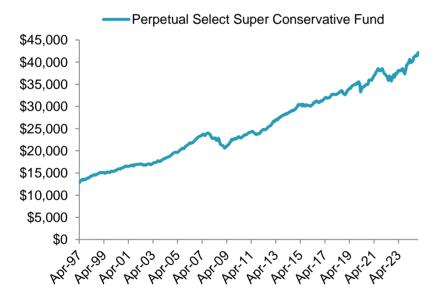
Invests into a diverse mix of assets (see 'Investment guidelines' below). Tactical asset allocation strategies may be applied. This process involves the Fund adjusting its exposure to asset classes on a regular basis within the investment guidelines. Derivatives and exchange traded funds may be used in managing each asset class.

TOTAL RETURNS % (AFTER FEES) AS AT 30 NOVEMBER 2024

	APIR CODE	1 MTH	3 MTHS	6 MTHS	1 YR PA	3 YRS PA	5 YRS PA
Perpetual Select Super Conservative Fund	WDL0005AU	1.9	2.1	5.1	9.9	3.3	3.6
Perpetual Select Pension Conservative Fund	WDL0015AU	2.0	2.4	5.7	10.9	3.5	3.8
Perpetual Select Conservative Composite Benchmark		2.0	2.9	6.9	13.2	5.1	4.9

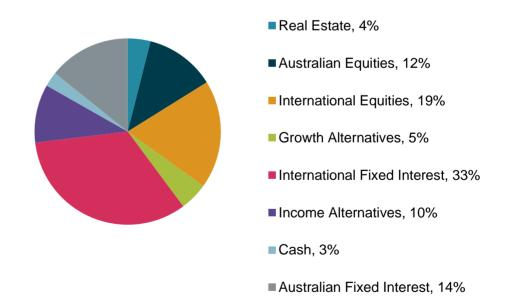
Past performance is not indicative of future performance

GROWTH OF \$10,000 SINCE INCEPTION*



^{*}The Growth of \$10,000 chart includes reinvestment of dividends and capital gains, but does not reflect the effect of any applicable sales or redemption charges which would lower these figures.

PORTFOLIO EXPOSURES[^]



[^]Portfolio exposures represent the Perpetual Select Super Conservative Fund

INVESTMENT GUIDELINES

	BENCHMARK (%)	RANGE (%)	
Cash	2	0 - 30	
International Fixed Interest	29	15 - 60	
Australian Fixed Interest	19	10 - 40	
Income Alternatives	10	0 - 20	
Australian Equities	12	5 - 20	
Real Estate	4	0 - 10	
International Equities	19	10 - 30	
Growth Alternatives	5	0 - 10	

RETURNS BREAKDOWN (Super)

	FY 2024	FY 2023	FY 2022
Growth Return %	-4.9%	9.6%	-0.2%
Distribution Return %	0.0%	0.0%	0.0%
Total Return %	-4.9%	9.6%	-0.2%

PRODUCT FEATURES

PRODUCT PEATORES	011555			
	SUPER	PENSION		
Inception date	Jul 92	Jul 92		
Investment Fee (p.a.)*	0.62%	0.62%		
Ongoing fee discount	Yes	Yes		
Admin fee	0.10%	0.10%		
Buy spread	0.18%	0.18%		
Sell spread	0.00%	0.00%		
Contribution fee	0.00%	0.00%		
Withdrawal fee	\$0.00	\$0.00		
Monthly member fee	\$0.00	\$0.00		
Min. initial contribution	\$3,000	\$20,000		
Min. additional contribution	\$0	\$0		
Savings plan	Yes	No		
Withdrawal plan	No	No		
Distribution frequency	N/A	N/A		
Contact information	1800 (1800 022 033		
*Additional fees and costs generally and	Ny Planca refer to	the Broduct		

^{*}Additional fees and costs generally apply. Please refer to the Product Disclosure Statement for further details.

This information has been prepared by Perpetual Trustee Company Limited (PTCo) ABN 42 000 001 007, AFSL 236643. It is general information only and is not intended to provide you with financial advice or take into account your objectives, financial situation or needs.

You should consider, with a financial adviser, whether the information is suitable for your circumstances. To the extent permitted by law, no liability is accepted for any loss or damage as a result of any reliance on this information. The PDS for the relevant funds, issued by Perpetual Investment Management Limited (PIML) ABN 18 000 866 535, AFSL 234426 (PIML) or Perpetual Superannuation Limited (PSL) ABN 84 008 416 831, AFSL 225246 RSE L0003315 (PSL), should be considered before deciding whether to acquire or hold units in the fund. The PDS and Target Market Determination can be obtained by calling 1800 022 033 or visiting our website www.perpetual.com.au. No company in the Perpetual Group* guarantees the performance of any fund or the return of an investor's capital. Total returns shown for the fund has been calculated using exit prices after taking into account all of Perpetual's ongoing fees, in line with the FSC Standard No.6 and assuming reinvestment of distributions. No allowance has been made for taxation. Past performance is not indicative of future performance. *Perpetual Group means Perpetual Limited ABN 86 000 431 827 and its subsidiaries.

